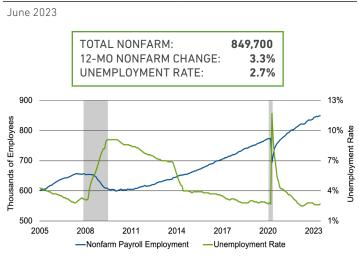
ZIONS BANK ECONOMIC SNAPSHOT

The Gem State's June 2023 unemployment rate increased to 2.7%, and its nonfarm payroll employment increased by 3.3%, or 26,800 jobs, during the last 12 months. Industry sectors leading the job growth were education and health services (+7,100); government (+5,100); and leisure and hospitality (4,200). By contrast, the industry sectors with negative job growth were manufacturing (-1,000) and financial activities (-100).

IDAHO EMPLOYMENT REMAINS STRONG



Source: U.S. Bureau of Labor Statistics and Idaho Department of Labor Note: Shaded areas represent recessions

INDUSTRY OVERVIEW

June 2022 - June 2023

SUPERSECTORS	12-Month Total Change	12-Month % Change
Natural Resources & Mining	0	0.0%
Construction	2,900	4.4%
Manufacturing	-1,000	-1.4%
Trade, Trans., & Utilities	2,200	1.4%
Information	700	7.9%
Financial Activities	-100	-0.2%
Professional & Business Services	3,100	2.9%
Education & Health Services	7,100	5.9%
Leisure & Hospitality	4,200	4.8%
Other Services	2,600	9.6%
Government	5,100	4.0%
TOTAL	+26,800	

UNITED STATES EMPLOYMENT



Source: U.S. Bureau of Labor Statistics

HO)

July 2023

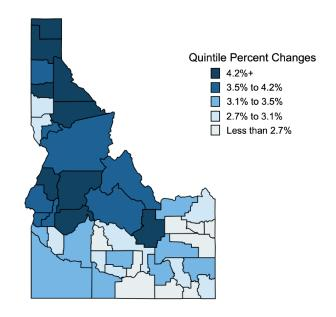
U.S. REAL GDP GROWTH

Q1 2022	Q2 2022	Q3 2022	Q4 2022	Q1 2023
-1.6%	-0.6%	3.2%	2.6%	2.0%

Source: U.S. Bureau of Economic Analysis

UNEMPLOYMENT VARIES BY COUNTY

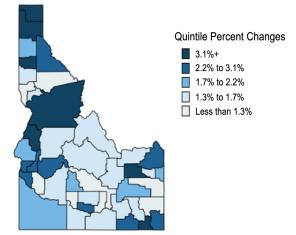
June 2023



Source: U.S. Bureau of Labor Statistics

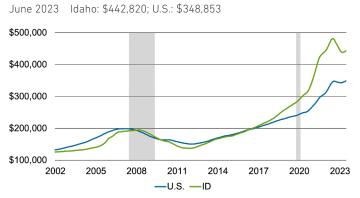
IDAHO POPULATION GROWTH HIGHER THAN NATION

Annual Growth Rate by County, 2021-2022 Idaho: 1.8% U.S.: 0.4%



Source: U.S. Census Bureau

TYPICAL IDAHO HOME VALUE ON DOWNWARD TREND



Source: Zions Bank Analysis of Zillow Home Value Index

INTEREST RATES

8.25% - WSJ Prime Rate (July 24, 2023)

7.32% - 30-Year Mortgage, Fixed (July 24, 2023)

Sources: Wall Street Journal



ROBERT SPENDLOVE

Economic and Public Policy Officer

Contact our team for more information or to schedule a speaking engagement. robert.spendlove@zionsbank.com

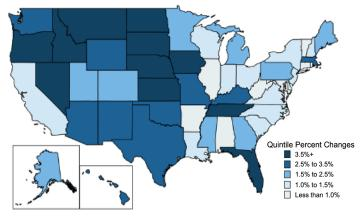
- ℅ (801) 560-5394
- 🖂 david.todd@zionsbank.com

_৩ (801) 844-7505

www.zionsbank.com/economy

IDAHO REAL GDP ABOVE NATIONAL FIGURE

Annual Growth Rate by State, Q1 2023 Idaho: 3.8% U.S.: 2.0%



Source: U.S. Bureau of Economic Analysis

NATIONAL AND IDAHO HOUSING

Home Prices and Foreclosures

Idaho		United States
\$442,820 ¹	MEDIAN HOME VALUE (June 2023)	\$348,853 ¹
-8.0% ¹	% CHANGE IN HOME VALUE (June 2022 - June 2023)	1.2% ¹
0.02%2	FORECLOSURE RATE (June 2023)	0.03%3

Sources: ¹Zions Bank Analysis of Zillow Home Value Index, ²SoFi, ³ATTOM

STATE FACTS (VALUE & RANK)

- Median Household Income: \$76,918 (2021) 18th
- Annual Mean Wages & Salaries: \$44,890 (2019) 44th
- Per Capita Personal Income: \$54,537 (2022) 44th
- Personal Income (% Change): 9.6% (2020-2021) 1th
- Population Growth Rate: 1.8% (2021-2022) 2nd
- Total Fertility Rate: 1.85 (2021) 7th
- Median Age: 37.3 (2021) 8th
- Household Size: 2.7 (2021) 4th

Sources: Census Bureau, Bureau of Economic Analysis, Bureau of Labor Statistics, National Center for Health Statistics, statista.com

ZIONS BANK.

Content is offered for informational purposes only and should not be construed as tax, legal, financial or business advice. Please contact a professional about your specific needs and advice. Content may contain trademarks or trade names owned by parties who are not affiliated with Zions Bancorporation, N.A. Use of such marks does not imply any sponsorship by or affiliation with third parties, and Zions Bancorporation, N.A. does not claim any ownership of or make representations about products and services offered under or associated with such marks.